# FSE/FSE(W)

Electrical heating cable for freeze protection or temperature maintenance.

## FREEZSTOP EXTRA

Self-Regulating Heating Cable

- Automatically adjusts heat output in response to increasing or decreasing pipe temperature.
- Can be cut-to-length.
- Inherently temperature safe.

- Suitable for use in safe, hazardous and corrosive areas.
- Available up to 277VAC.
- Full range of controls and accessories available.

#### **DESCRIPTION**

FREEZSTOP EXTRA is an industrial grade, self-regulating heating cable that can be used for freeze protection or temperature maintenance to

It can be cut-to-length on site and exact piping lengths can be matched without any complicated design considerations.

FREEZSTOP EXTRA is approved for use in non-hazardous, hazardous and corrosive environments to world wide standards.


Its self-regulating characteristics improve safety and reliability. FREEZSTOP EXTRA will not overheat or burnout, even when overlapped upon itself. Its power output is self-regulated in response to the pipe temperature.

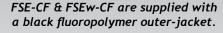
The installation of FREEZSTOP EXTRA is guick and simple and requires no special skills or tools. Termination, splicing and power connection components are all provided in convenient kits.

### INHERENTLY TEMPERATURE-SAFE

"The inherent ability to self-regulate at a temperature level below the maximum product rating and withstand temperature of the insulating materials, without the need for temperature control."

Other manufacturers self-regulating products are typically limited to a maximum energised temperature, typically 65°C at which point, their retained power output prevent the cable from selfregulating at its own limiting temperatures. All such products require temperature control to ensure their own temperature safety.





















The Heat Tracing Authority

#### **SPECIFICATION**

MAXIMUM CONTINUOUS EXPOSURE	
TEMPERATURE (Power ON):	100°C (212°F)
MAXIMUM PERMISSABLE EXPOSURE	
TEMPERATURE (Power OFF):	100°C (212°F)
MINIMUM OPERATING	
TEMPERATURE:	-65°C* (-85°F)
MINIMUM INSTALLATION	
TEMPERATURE:	-40°C (-40°F)
POWER SUPPLY:	12 - 277V AC
TEMPERATURE CLASSIFICATION.	

#### TEMPERATURE CLASSIFICATION:

up to 45W/m @ nom voltage - T4 (135°C) >45W/m @ nom 230V powered to 277V - T3 (200°C)

#### MAXIMUM RESISTANCE

OF PROTECTIVE BRAIDING:	18.2 Ohm/km
INGRESS PROTECTION:	IP67

#### **WEIGHTS & DIMENSIONS:**

Туре	Dimensions	Weight	Min Bend	Gland
Ref	(mm) + /-0.5	kg/100m	radius	Size
FSEC	11.5 x 4.75	9.5	30mm	M20
FSECT	12.7 x 5.95	12.4	35mm	M20
FSECF	12.4 x 5.65	13.2	35mm	M20
FSEwC	14.2 x 5.3	12.9	30mm	M20
FSEwCT	15.4 x 6.5	17.0	40mm	M25
FSEwCF	15.1 x 6.2	16.6	40mm	M25

#### **APPROVAL DETAILS:**

ATEX - FSE: CML 19ATEX3379

FSEw: CML 19ATEX3380

IECEx - FSE: CML 19.0122

FSEw: CML 19.0123

DNV-GL - TAE00002KA

EAC\* - TC RU C-GB.MIO62.B.06041

Japanese - FSE - CML 17JPN3004X 1 to 2

CNEx - FSE + FSEw - CNEx19.1552U

#### **ORDERING INFORMATION:**

Example:	45 FSEw 2 - C T
Output 45W/m at 10°C ————	
FREEZSTOP EXTRA WIDE	
Supply Voltage 220 - 277V AC —	
Metal Braid —	
Thermoplastic Outerjacket —	

### ATEX & IECEX MARKINGS:

€x II 2GD Ex 60079-30-

**FSE** 

Ex 60079-30-1 IIC T4 Gb Ex 60079-30-1 IIIC T135°C Db

EN 60079-0:2018 EN 60079-30-1:2017

⟨€x⟩ II 2GD

Ex 60079-30-1 IIC T4 Gb FSEW Ex 60079-30-1 IIIC T135°C Db Ex 60079-30-1 IIC T3 Gb

Ex 60079-30-1 IIIC T200°C Db

EN 60079-0:2018 EN 60079-30-1:2017

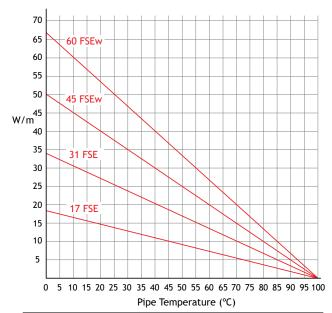
#### MAXIMUM LENGTH (m) vs. CIRCUIT BREAKER SIZE:

The following circuit details relate specifically to the trace heating of pipework and equipment. For any other application consult Heat Trace.

Cat	Start		230V				
Reference	Tempe		6A	10A		20A	25A
17FSE	10°C		46	76	120	148	
	0°C		36	62	98	122	148
	-20°C		24	42	66	82	102
	-40°C		16	28	44	56	68
31FSE	10°C		32	52	82	104	110
	0°C		26	42	68	84	106
	-20°C		16	28	46	56	70
	-40°C		12	18	30	38	48
45FSEw	10°C		24	38	62	76	96
	0°C		20	32	50	64	80
	-20°C		12	22	34	42	52
	-40°C		8	14	22	28	34
60FSEw	10°C		20	35	52	66	82
	0°C		16	28	44	56	70
	-20°C		12	20	32	40	50
	-40°C		8	14	22	28	34
Residential Comme		ercial		Industr	y and		
buildings	5	buildings Infrastruc		ucture	<u>ڊ</u>		
MCB's certification				's certified according CC 60898-1 & IEC 60947-2			 2

#### THERMAL RATINGS:

Nominal output at 115V or 230V when FSE is installed on thermally insulated carbon steel pipes.



#### **FURTHER INFORMATION:**

Please consult the appropriate termination instructions and the Heat Trace Design, Installation & Maintenance Manual (HTDIMM 010) for further details.



Heat Trace Ltd, Mere's Edge, Chester Road, Helsby, Frodsham, Cheshire, WA6 0DJ, England.

Tel: +44 (0)1928 726451 Fax: +44 (0)1928 727846

www.heat-trace.com email: info@heat-trace.com